



Planning & Development • 22500 Salamo Rd #1000 • West Linn, Oregon 97068 Telephone 503.656-3535 • westlinnoregon.gov

DEVELOPMENT REVIEW APPLICATION

		For Office Use Only				
STAFF CONTACT John Floyd		PROJECT NO(S). DR-22-09			Pre-application No. PA-22-29	
NON-REFUNDABLE FEE(S)	\$100	REFUNDABLE DEPOSIT(S)		Total \$100		
Type of Review (Please check all that	apply):					
Annexation (ANX)	🗌 Histo	pric Review		Subdivision (SUB)		
Appeal and Review (AP)	Legislative Plan or Change			Temporary Uses		
Code Interpretation	🗌 Lot Line Adjustment (LLA)			Time Extension		
Conditional Use (CUP)	Minor Partition (MIP) (Preliminary Plat or Plan)			Variance (VAR)		
Design Review (DR)	🗌 Mod	ification of Approval		Water Resource Ar	ea Protection/Single Lot (WAP	
Tree Easement Vacation	Non-	Non-Conforming Lots, Uses & Structures		Water Resource Area Protection/Wetland (WAP)		
Final Plat or Plan (FP)	🗌 Plan	Planned Unit Development (PUD)		Willamette & Tual	atin River Greenway (WRG)	
Flood Management Area	Stree	Street Vacation		Zone Change		

Pre-Application, Home Occupation, Sidewalk Use, Addressing, and Sign applications require different forms, available on the City website.

Site Location/Address:	Assessor's Map No.:		
	Tax Lot(s):		
	Total Land Area:		

Brief Description of Proposal:

Applicant Name: (please print)	Phone:
Address:	Email:
City State Zip:	
Owner Name (required): (please print)	Phone:
Address:	Email:
City State Zip:	
Consultant Name: (please print)	Phone:
Address:	Email:
City State Zin [.]	

City State Zip:

- 1. All application fees are non-refundable (excluding deposit). Any overruns to deposit will result in additional billing.
- 2. The owner/applicant or their representative should be present at all public hearings.
- 3. A decision may be reversed on appeal. The permit approval will not be effective until the appeal period has expired.
- 4. Submit this form and supporting documents through the <u>Submit a Land Use Application</u> web page:

https://westlinnoregon.gov/planning/submit-land-use-application

The undersigned property owner(s) hereby authorizes the filing of this application, and authorizes on site review by authorized staff. I hereby agree to comply with all code requirements applicable to my application. Acceptance of this application does not infer a complete submittal. All amendments to the Community Development Code and to other regulations adopted after the application is approved shall be enforced where applicable. Approved applications and subsequent development is not vested under the provisions in place at the time of the initial application.



Narrative for new door, West Linn Historical Society

Kathy Selvaggio 301.653.0750 1611 6th Ave West Linn, OR 97068

- This is a Rogue Valley door.
- 2'-8" LH.
- 5 1/4" solid hemlock jamb.
- Net height 81 1/2".
- Bronze weatherstripping and threshold.
- Clear tempered glass.
- Heavy duty hinges to match color of the hardware, homeowner will choose hardware.
- Interior casing will be carefully removed and reinstalled after the new door is in. All interior wood work is original to the home. Weeks Woodworking will preserve the appearance of the home by reusing existing trim. All interior trim will get caulked using a Dap brand painters caulking. All nail holes will be filled.
- New 1x cvg fir trim will be added to the exterior to match current detail of the door. Trim will be primed and ready to paint. Trim will be caulked using a TX-1 polyurethane caulking. All nail holes will be filled.
- Door will be properly sealed and flashed.



Rogue Valley Door

CAD Drawing

Door Info Thickness

Pattern

Species

Width

Height

Sticking

Top Rail

Bottom Rail

Glass Type

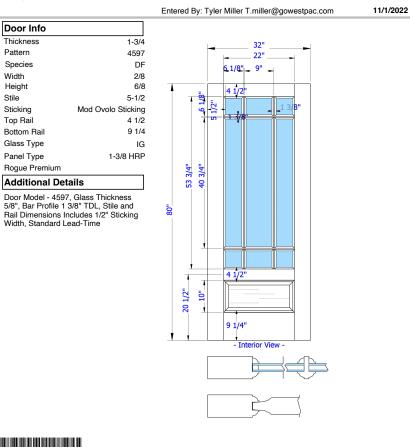
Panel Type

Rogue Premium

Additional Details

Stile

Quote # SQBSJ001195_1 Western Pacific Building Materials Botthad 1st Ave. Portland, OR 97210



All images are interior view

Est Weight: 85

Our Valued Customer WILD Page 2 of 2

P-884963-1



Kathy Selvaggio 301.653.0750 1611 6th Ave West Linn, OR 97068

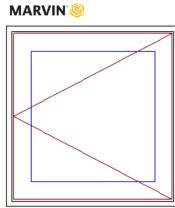
Narrative for new basement windows, West Linn Historical Society

- Install 1 Mavin Ultimate Casement Window.
- Stone white aluminum exterior. Bare pine interior.
- Low-E2 glass with argon.
- White hardware.
- West side of home.
- Window will be installed into existing opening. Cedar trim will be added around the perimeter on the exterior and caulked using a TX-1 polyurethane caulking. Interior will be trimmed using hemlock and caulked using a DAP painters caulking. All nail holes will be filled.
- Install 1 Mavin Ultimate Casement Window.
- Stone white aluminum exterior. Bare pine interior.
- Low-E2 glass with argon.
- White hardware.
- East side of home.
- Window will be installed into existing opening. Cedar trim will be added around the perimeter on the exterior and caulked using a TX-1 polyurethane caulking. Interior will be trimmed using hemlock and caulked using a DAP painters caulking. All nail holes will be filled.
- Color sample, provided to the right, for exterior finish to match egress window.

Stone White

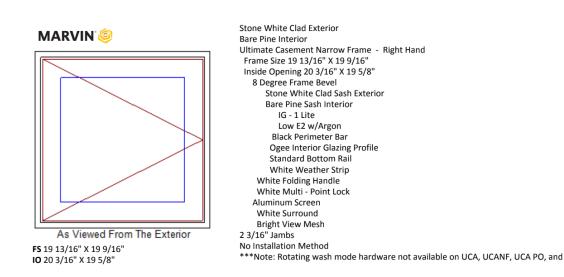


West Side Window



As Viewed From The Exterior FS 20 1/2" X 20 7/8" IO 20 7/8" X 20 15/16" Egress Information Width: 13 25/64" Height: 15 49/64" Net Clear Opening: 1.47 SqFt Performance Information U-Factor: 0.3 Solar Heat Gain Coefficient: 0.29 Visible Light Transmittance: 0.49 Condensation Resistance: 58 CPD Number: MAR-N-337-01533-00001 ENERGY STAR: NC

East Side Window



Ultimate Casement Narrow Frame - Left Hand Frame Size 20 1/2" X 20 7/8" Inside Opening 20 7/8" X 20 15/16" 8 Degree Frame Bevel Stone White Clad Sash Exterior Bare Pine Sash Interior IG - 1 Lite Low E2 w/Argon Black Perimeter Bar **Ogee Interior Glazing Profile** Standard Bottom Rail White Weather Strip White Folding Handle White Multi - Point Lock Aluminum Screen White Surround Bright View Mesh 2 3/16" Jambs No Installation Method ***Note: The overall frame depth will be 1 1/16" larger than the jamb size shown above. For example, a 3 1/4" overall frame depth will have a 2 3/16" jamb. ***Note: Frame Size shown is measured from the exterior of the unit.

Stone White Clad Exterior

Bare Pine Interior

***Note: Unit Availability and Price is Subject to Change